



Follow the directions.

First, use your ruler to draw a line finishing the triangle.

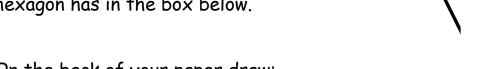
Second, color the triangle green. Third, use your ruler to draw a bigger triangle next to the green



First, draw 2 lines to make a rectangle. **Second**, put a red circle on all the corners. Third, put an X on the longer sides.



First, draw a line to complete the hexagon. Second, color the hexagon blue. Third, write the number of sides the hexagon has in the box below.



On the back of your paper draw:

A shape with 3 straight sides.

A shape with 4 straight sides.

A shape with 6 straight sides.



